#### **COLUMBIA EXPLORERS**

## MY VOICE, MY SCHOOL Parent/Guardian Survey 2014 Report

#### **HOW TO READ THIS REPORT**

# Scale Color Codes (e.g. dark green ="Completely") I have opportunities to participate in making decisions that affect the whole school Survey Item % of each response category (e.g. 45% "Completely")

#### **MEASURE SCORES**

 Scores are calculated by aggregating the response items in that measure, giving more weight to those reponse items that are harder to agree with.

 Because schools are compared to other schools in the district, performance may be labeled "weak" despite having a majority of positive responses to individual items.



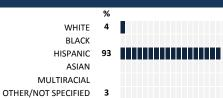
0-19 VERY WEAK

#### **RESPONSE RATE**

### My School's Response Rate 55%

- Results not reported for schools with a response rate less than 30%.
- Results not reported for subgroups of less than 10; however, subgroup responses are included in school's aggregate ("All") results.
- Response rate estimated by dividing the school's April 2014 enrollment by total number of children parents report having at the school.

#### **SURVEYED PARENT RACE**



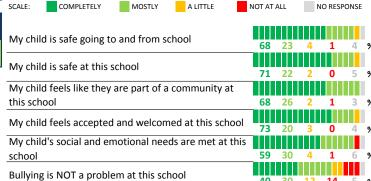
## SCHOOL RECOMMENDATION

My School's Average Score

9.2

#### **SCHOOL SAFETY**

How much do you agree with the following statements about your child's school?

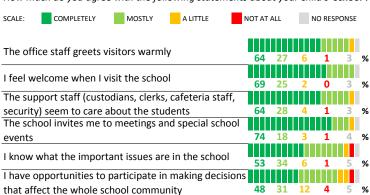


#### IVIY School's A

**SCHOOL COMMUNITY** 

My School's Score	61	STRONG

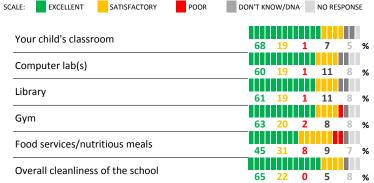
How much do you agree with the following statements about your child's school?



#### **QUALITY OF FACILITIES**

My School's Score	80	VERY STRONG

How would you rate the quality of the following facilities at your school?



#### **PARENT-TEACHER PARTNERSHIP**

My School's Score	69	STRONG
-------------------	----	--------

How much do you agree with the following statements about your child's							
teacher?							
SCALE: COMPLETELY MOSTLY A LITTLE	NOT AT	ALL	NO RESPONSE				
The teacher(s) respects me	85	12	0	0	3	%	
The teacher(s) does his or her best to help my child						Ĺ	
learn	83	13	1	0	3	%	
The teacher(s) always has my child's best interest in						i .	
mind	77	17	2	0	4	%	
I am comfortable sharing my concerns with this						ĹΙ	
teacher(s)	78	17	2	0	3	%	
						i '	
My child can learn a lot from this teacher(s)	79	16	1	0	3	%	
My child will be more successful as an adult because						Ĺ	
of this teacher(s)	73	21	3	0	3	%	
The teacher(s) let me know what they are working							
on in class	74	18	3	1	4	%	
The teacher(s) contacts me personally to discuss my						1	
child (strengths, weaknesses)	66	21	6	3	4	%	
The teacher(s) provides suggestions for how to						Ι.	
support my child in school	71	19	5	1	4	%	

#### **ADDITIONAL ITEMS**

How much do you agree with the following statements?

	SCALE:	COMPLETELY	MOSTLY	A LI	ITLE	NOT A	T ALL		NO RE	SPONS	Ε
,											
	I'm happy with my child's summer learning										
,	opportur	nities.				56	32	4	2	5	%
	I fool like	aradina practi	cos in this sch	n this school are fair							
I feel like grading practices in this school				ooi ai	e iaii	63	29	3	1	4	%
	The children at this school respect the school staff										
,						61	34	2	0	3	%
	School ID -	610170	Networ	k - N	etwork 8						



Office of Accountability

November 2014